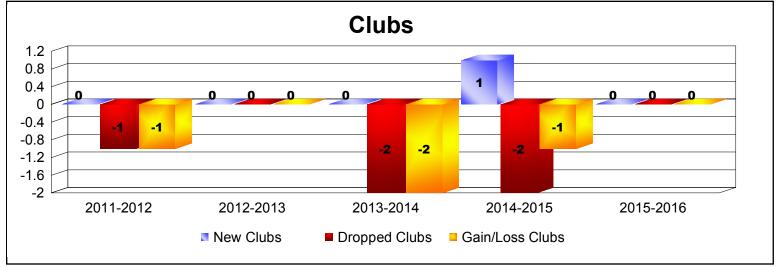
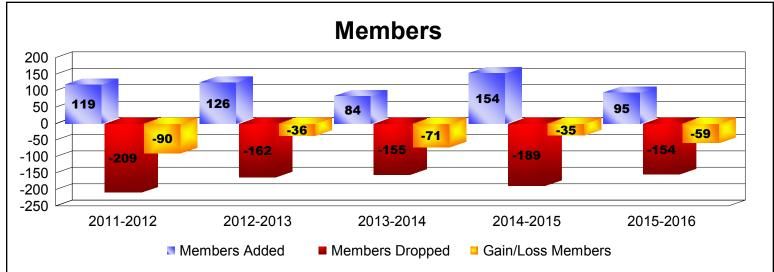
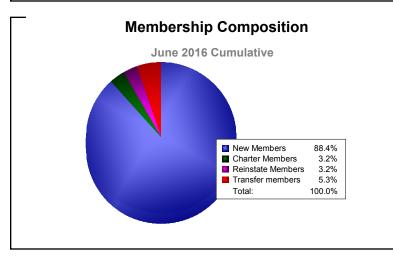
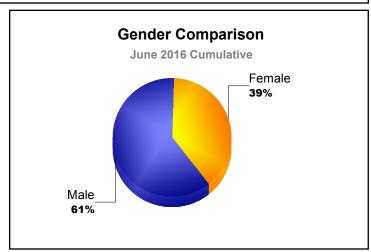
District 36 R As of June 2016 Cumulative

Year	New Clubs	Dropped Clubs	Gain/ Loss Clubs	New Members	Charter Members	Reinstate Members	Transfer Members	Total Member Added	Total Members Dropped	Gain/ Loss Members
2011-2012	0	-1	-1	96	2	15	6	119	-209	-90
2012-2013	0	0	0	110	2	7	7	126	-162	-36
2013-2014	0	-2	-2	71	0	3	10	84	-155	-71
2014-2015	1	-2	-1	112	21	15	6	154	-189	-35
2015-2016	0	0	0	84	3	3	5	95	-154	-59
Average	0	-1	-1	95	6	9	7	116	-174	-58









MBR0065 Page 1 of 1 9/15/2016 10:46:20AM